APRIL 2022 PAGE 1 OF 2

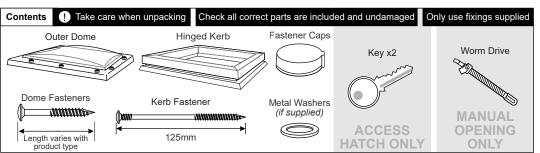
Mardome Trade

Mardome Access Hatch




TB188


Manual Opening/Access Hatch Dome on builders upstand

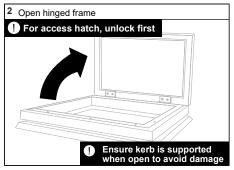


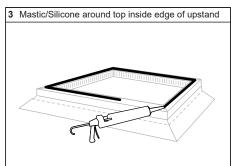
Fixing Quantities	
Length of Nominal Dome Side (mm)	Number of fixings per side
600, 750	2
900, 1050, 1200	3
1350, 1500, 1650	4
1800, 1950	5
2100, 2250	6
2400	7

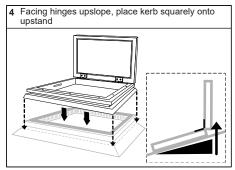
All Health & Safety Regulations must be followed on site throughout the installation process

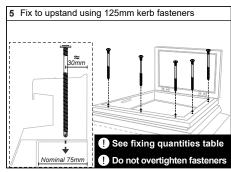


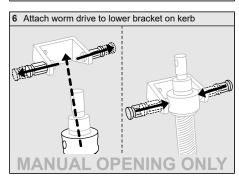


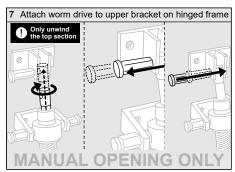


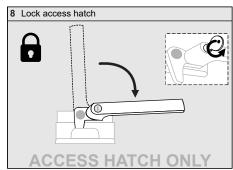


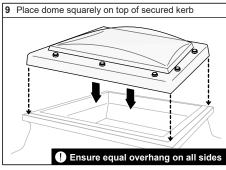


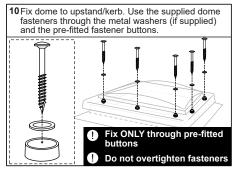


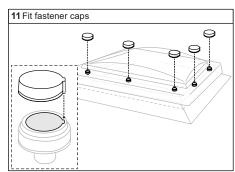


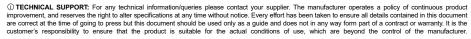


















APRIL 2022 PAGE 2 OF 2

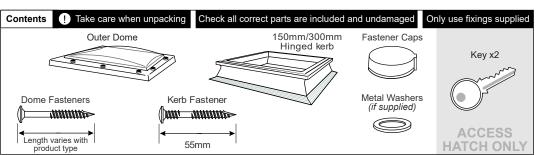
Mardome Trade

Mardome Access Hatch



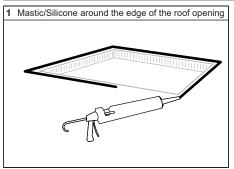
TB188

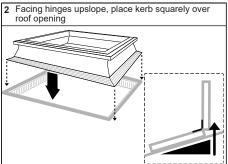
Manual Opening/Access Hatch Dome on PVC kerb

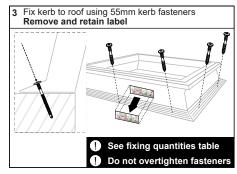


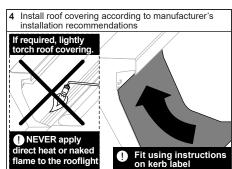
Fixing Quantities	
Length of Nominal Dome Side (mm)	Number of fixings per side
600, 750	2
900, 1050, 1200	3
1350, 1500, 1650	4
1800, 1950	5
2100, 2250	6
2400	7

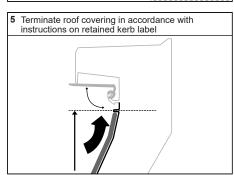
1 All Health & Safety Regulations must be followed on site throughout the installation process

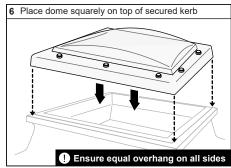


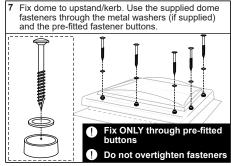


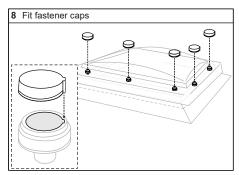






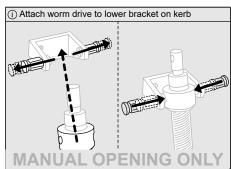


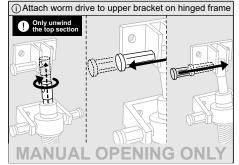


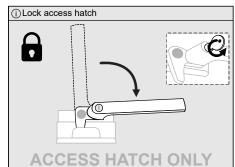


Product is supplied assembled and locked shut.

The following is for information only







① TECHNICAL SUPPORT: For any technical information/queries please contact your supplier. The manufacturer operates a policy of continuous product improvement, and reserves the right to alter specifications at any time without notice. Every effort has been taken to ensure all details contained in this document are correct at the time of going to press but this document should be used only as a guide and does not in any way form part of a contract or warranty. It is the customer's responsibility to ensure that the product is suitable for the actual conditions of use, which are beyond the control of the manufacturer.





